

## Alcohol Entry Control System



## **SENTINEL™** Vehicular Access




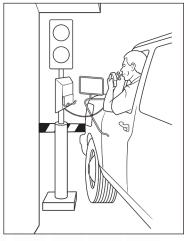
The SENTINEL Vehicular Access or SENTINEL-VA is Lifeloc's latest innovation in entry-point breath alcohol testing. Like its predecessor, the SENTINEL-VA is a non-invasive system in which no mouthpieces or straws are needed, and is able to be integrated with existing access control systems.

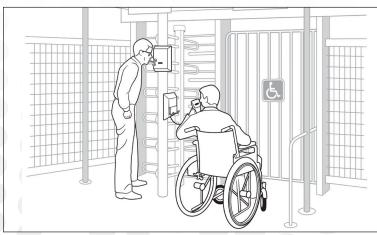
The SENTINEL-VA can be self-administered. A driver simply pulls up to the access point, takes the breathalyzer off of the cradle, blows into the instrument and is either allowed or denied entry based on the breath alcohol results. Alternatively, security personnel may hold or pass the breathalyzer to the driver. The SENTINEL-VA may also be used in place of the original SENTINEL to accommodate those employees who use wheelchairs.

**Unlock the Power of Alcohol Testing** 

### **Applications**







#### **FEATURE BENEFIT** The test is automatically triggered as the subject blows towards the **Automatic Passive Testing** designated port. No mouthpieces or straws required. Low cost per test. Perfect for high volume environments. Instant response on negative tests. Rapid Repeatability Capable of taking hundreds of tests per day. Designed to work as a stand-alone unit or integrated with existing time Interoperability clocks, gates and other security controlled access points.\*\* Provides exceptional accuracy as well Platinum Fuel Cell Sensor as a long life span. Universal, easy to understand visual prompts clearly communicate with Icon Driven Communication the subject. No user interpretation needed. Aluminum housing designed to protect against dust and vibration. Rugged Design Plastic housing with ergonomic handle to protect the breathalyzer. System is field upgradable using the Remote Updating internal USB interface. Calibrate the unit without removing the breathalyzer. Contains modular Serviceability components for easy in-field replacements.

# User Prompts



Ok to Blow





Passed Test, Entry Allowed



No Entry

SPECIFICATIONS	
Size	13" (without cable) 31" (with cable) x 8" x 9" (33 cm [79 cm] x 20 cm x 23 cm)
Weight	6.35 lbs (2.88 kg)
Cable Length	Coiled: Approx. 3 ft (0.91 m) Extended: Approx. 30 ft (10 m)
Main Housing	Aluminum
Breathalyzer Housing	Rugged plastic with ergonomic handle
Sensor	Platinum Fuel Cell
Sampling	Automatic Passive
Display	Backlit Full Color LCD
Response Time	Immediate on negatives, under 10 seconds on positives
Recovery Time	Immediate on negatives, under 20 seconds on positives
Operating Temperature	32° - 130° F (0° - 55° C)
Power	9 volt 3 amp wired or Plug-In AC Adapter
Voltage Regulation	+/- 5% Maximum Ripple 1% Vp-p
Communication	Double Relay Output
Software Updates	USB
Warranty	1 Year



<sup>\*\*</sup> System integration to be performed by the customer